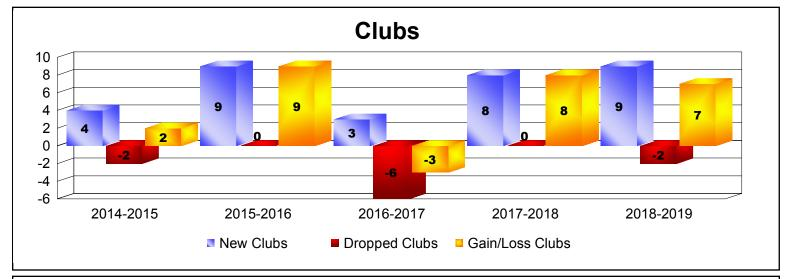
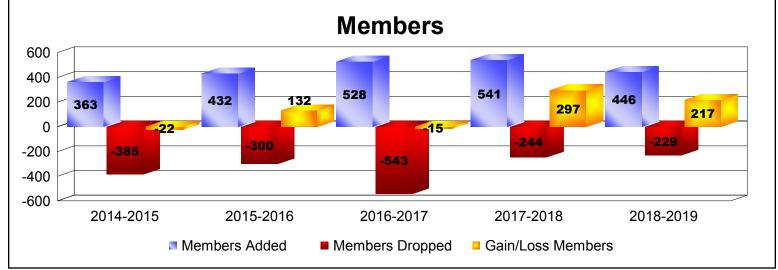
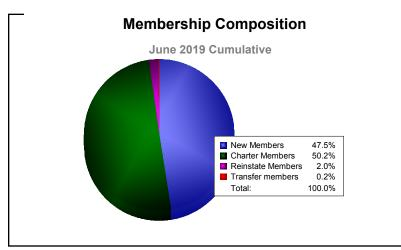
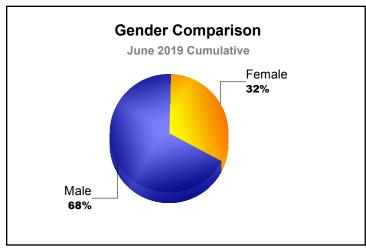
District 404 B1 As of June 2019 Cumulative

| Year | New Clubs | Dropped Clubs | Gain/ Loss Clubs | New Members | Charter Members | Reinstate Members | Transfer Members | Total Member Added | Total Members Dropped | Gain/ Loss Members |
|-----------|--------------|------------------|------------------------|----------------|--------------------|----------------------|---------------------|--------------------------|-----------------------------|--------------------------|
| 2014-2015 | 4 | -2 | 2 | 242 | 88 | 32 | 1 | 363 | -385 | -22 |
| 2015-2016 | 9 | 0 | 9 | 158 | 226 | 43 | 5 | 432 | -300 | 132 |
| 2016-2017 | 3 | -6 | -3 | 408 | 84 | 34 | 2 | 528 | -543 | -15 |
| 2017-2018 | 8 | 0 | 8 | 300 | 216 | 24 | 1 | 541 | -244 | 297 |
| 2018-2019 | 9 | -2 | 7 | 212 | 224 | 9 | 1 | 446 | -229 | 217 |
| Average | 7 | -2 | 5 | 264 | 168 | 28 | 2 | 462 | -340 | 122 |









MBR0065 Page 1 of 1 10/3/2019 3:10:09PM